# AZ29E12EAC GE Zoneline® Deluxe Series Cooling and Electric Heat Unit

#### Dimensions and Installation Information (in inches) Electrical Wiring

All wiring, including installation of receptacle, must be made in accordance with local electrical codes and regulations.

**Note:** Aluminum wiring may pose special problems – consult a qualified electrician.

## **Grille Options**

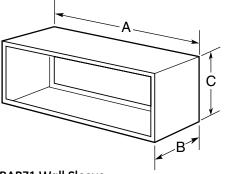
Stamped Aluminum Grille – RAG60

Exterior Architectural Louvers Durable Polycarbonate: RAG61 (Beige) RAG63 (Bittersweet)

RAG62 (Maple) RAG67 (Extruded Aluminum)

### **Retrofit Kits:**

RAK901L – Wall Case Insulation for use with heat pumps. RAK40 – Deflector Kit to adapt chassis for use with existing exterior architectural louvered grilles.



#### **RAB71 Wall Sleeve**

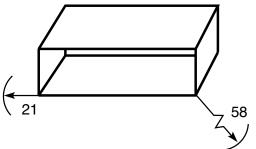
Wall Case Dimensions

Heavy-gauge galvanized steel, with insulation. A - 42," B - 13-3/4," C - 16"

#### **RAB77 Wall Sleeve**

Molded SMC fiberglass-reinforced polyester compound. A – 42-1/8", B– 13-7/8", C – 16-1/4

### Maximum Cord Extension (in inches)



#### Wall Opening Dimensions

Add 1/4" to A and C dimensions for all cut-out size. RAB71 16-1/4" Min. H x 42-1/4" Min. W RAB71 available in 16", 24", 28" and 31" depths RAB77 16-1/2" Min. H x 42-3/8" Min. W

#### **Ducted Applications**

2900 and 3900 series can be used with ductwork to heat or cool more than one room. RAK6052 Duct Adaptor is applied to top of case over air discharge/RAK601 Duct Extension is applied to right or left of adaptor. Locally fabricated ductwork may be added to extend to maximum recommended distance of 15 feet.

#### **Electrical Connection**

230/208 volt units may be plugged into a receptacle. 265 volt units are provided with a junction box and require direct connection. (NEC Requires 265V Direct Connection) See Architects and Engineers Design Data Manual for electrical connection information including use of sub-base for direct connected units. Installation must comply with local electrical codes and regulations.

#### Power Connection kits required on all Zoneline chassis.

For answers to your Monogram,<sup>®</sup> GE Profile<sup>™</sup> or GE<sup>®</sup> appliance questions, visit our website at ge.com or call GE Answer Center<sup>®</sup> service, 800.626.2000.




265 Volt Sub-Base Connected Units				
Sub-Base	Power Connection Kit	Electric Heater Watts	Electric Heat Amps	Min. Circuit Protection (Amps)
RAK204E15	RAK5172	2,550	10.3	15
RAK204E20	RAK5202	3,450	13.7	20
RAK204E30	RAK5302	5,000	19.6	30

# AZ29E12EAC

GE Zoneline® Deluxe Series Cooling and Electric Heat Unit

# **Features and Benefits**

- 11,700 BTUH (Cooling)
- 11.5 E.E.R.
- Electronic Touch Controls with LED Display
- 3.6 Dehumidification (pts/hr)
- 290/240 CFM Indoor Fan (High/Low)
- 75/45 Vent CFM
- Electronic 7-Step Temperature Limiting To Prevent Overcooling or Overheating of Room
- Heat Sentinel
- 29 Sound Transmission Class (STC)
- Corrosion Treated
- Warm Grey Beige



For answers to your Monogram,<sup>®</sup> GE Profile<sup>™</sup> or GE<sup>®</sup> appliance questions, visit our website at ge.com or call GE Answer Center<sup>®</sup> service, 800.626.2000.

